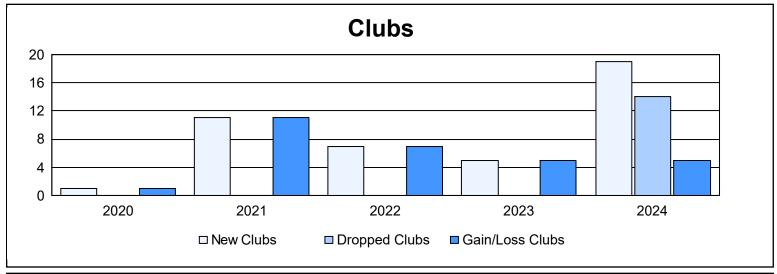
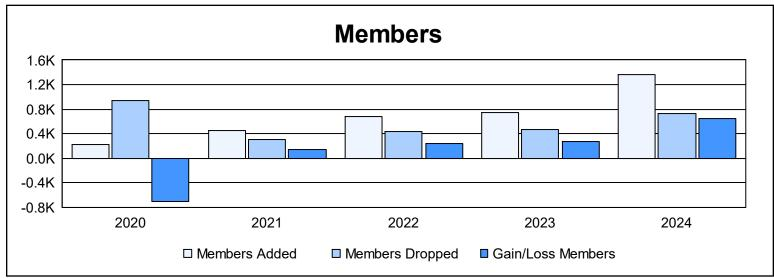
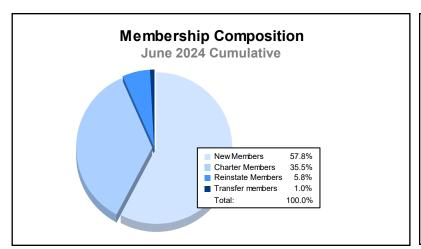
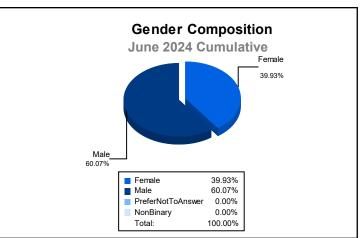
District 3232B3 As of June 2024 Cumulative

Year	New Clubs	Dropped Clubs	Gain/ Loss Clubs	New Members	Charter Members	Reinstate Members	Transfer Members	Total Member Added	Total Members Dropped	Gain/ Loss Members
2019-2020	1	0	1	63	26	134	8	231	944	-713
2020-2021	11	0	11	192	247	5	2	446	302	144
2021-2022	7	0	7	506	146	13	17	682	436	246
2022-2023	5	0	5	433	206	100	5	744	474	270
2023-2024	19	14	5	791	485	79	13	1,368	721	647
Average	9	3	6	397	222	66	9	694	575	119









MBR0065 Page 2 of 2 8/14/2024 5:24:55PM